# ioLogik E1200 Series

# - Ethernet remote I/O with 2-port Ethernet switch



- > Active communication with patented MX-AOPC UA Server and Active OPC Server
- > 2 switched Ethernet ports for daisy-chain topologies
- > Easy mass deployment and configuration with ioSearch utility
- > Friendly configuration via web browser
- > Save time and wiring costs with peer-to-peer communication
- > User-defined Modbus/TCP addressing
- > MXIO library for simplified I/O management on either Windows or Linux platforms
- > Wide operating temperature: -40 to 75°C (-40 to 167°F)
- > Supports SNMPv1/v2c
- > UL/cUL Class I Division 2, ATEX Zone 2 certifications



## : Introduction

#### **Daisy-chained Ethernet I/O Connection**

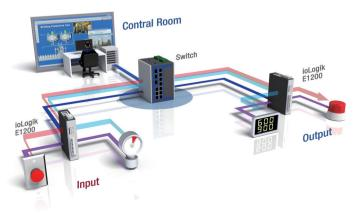
A new era of extensibile Ethernet I/O arrays is here. The ioLogik E1200 industrial Ethernet remote I/O comes with two switched Ethernet ports to allow for the free flow of information downstream, to another local Ethernet device, or upstream, to a control server. Applications such as factory automation, security and surveillance systems, and tunnelled connections can make use of daisy-chained Ethernet for building multi-drop I/O networks over standard Ethernet cables. Many industrial automation users are familiar with multi-drop as the configuration

most typically used in fieldbus solutions. The daisy-chain capabilities supported by ioLogik E1200 Ethernet remote I/O units not only increase the extensibility and installation possibilities for your remote I/O applications, but also lower overall costs by reducing the need for separate Ethernet switches. Daisy-chaining devices in this way will also reduce overall labor and cabling expenses. For example, if a production facility contains 700 stations with 20 I/O points per station, the savings on wiring costs can reach as much as 15% of total expenses.



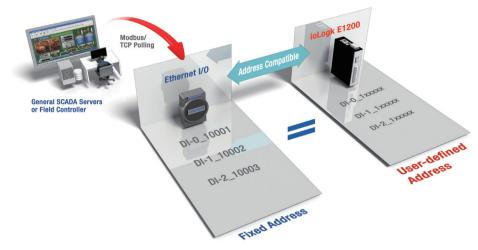
#### Saving Time and Wiring Costs with Peer-to-Peer Communications

In remote automation applications, the control room and sensors are often far removed, making wiring over long distances a constant challenge. With peer-to-peer networking, users may now map a pair of ioLogik E1200 series modules so that input values will be directly transferred to output channels, greatly simplifying the wiring process and reducing wiring costs.



#### User-Definable Modbus/TCP Addressing for Painless Upgrading of Existing Systems

For Modbus devices that are controlled and detected by fixed addresses, users need to spend a vast amount of time researching and verifying initial configurations. Users need to locate each device's networking details, such as I/O channels or vendor-defined addresses, to enable the initial or start address of a SCADA system or PLC. The ioLogik E1200, with user-definable Modbus/TCP addressing, offers greater flexibility, and setup is easy. Instead of worrying about individual devices, users simply configure the function and address map to fit their needs.



# ioLogik E1210 Specifications

Inputs and Outputs Digital Inputs: 16 channels Isolation: 3k VDC or 2k Vrms Digital Input Sensor Type: Wet Contact (NPN or PNP), Dry Contact I/O Mode: DI or Event Counter Dry Contact: • On: short to GND

Off: open

# ioLogik E1211 Specifications

Inputs and Outputs Digital Outputs: 16 channels Isolation: 3k VDC or 2k Vrms Digital Output Type: Sink I/O Mode: DO or Pulse Output Pulse Output Frequency: 500 Hz

# ioLogik E1212 Specifications

Inputs and Outputs Digital Inputs: 8 channels Configurable DI/Os: 8 channels Isolation: 3k VDC or 2k Vrms Digital Input Sensor Type: Wet Contact (NPN or PNP), Dry Contact I/O Mode: DI or Event Counter Dry Contact: • On: short to GND • Off: open Wet Contact (DI to COM): • On: 10 to 30 VDC • Off: 0 to 3 VDC Common Type: 8 points per COM Counter Frequency: 250 Hz

#### Wet Contact (DI to COM):

On: 10 to 30 VDC
Off: 0 to 3 VDC
Common Type: 8 points per COM
Counter Frequency: 250 Hz
Digital Filtering Time Interval: Software Configurable
Power Requirements
Power Consumption: 110 mA @ 24 VDC
MTBF (mean time between failures)
Time: 671,345 hrs
Database: Telcordia (Bellcore)

Over-voltage Protection: 45 VDC Over-current Protection: 2.6 A (4 channels @ 650 mA) Over-temperature Shutdown: 175°C (typical), 150°C (min.) Current Rating: 200 mA per channel Power Requirements Power Consumption: 208 mA @ 24 VDC MTBF (mean time between failures) Time: 923,027 hrs Database: Telcordia (Bellcore)

Digital Filtering Time Interval: Software Configurable Digital Output Type: Sink I/O Mode: DO or Pulse Output Pulse Output Frequency: 500 Hz Over-Voltage Protection: 45 VDC Over-Current Protection: 2.6 A (4 channels @ 650 mA) Over-Temperature Shutdown: 175°C (typical), 150°C (min.) Current Rating: 200 mA per channel Power Requirements Power Consumption: 155 mA @ 24 VDC MTBF (mean time between failures) Time: 561,930 hrs Database: Telcordia (Bellcore)

# ioLogik E1213 Specifications

**Inputs and Outputs** Digital Inputs: 8 channels Digital Outputs: 4 channels Digital Input/Output (configurable by jumper): 4 channels Isolation: 3k VDC or 2k Vrms **Digital Input** Sensor Type: NPN, PNP, and dry contact I/O Mode: DI or event counter **Drv Contact:**  On: short to GND Off: open Wet Contact (DI to COM): • On: 10 to 30 VDC • Off: 0 to 3 VDC Common Type: 12 points per COM Counter/Frequency: 250 Hz, power off storage

I/O Mode: D0 or Pulse Output
I/O Type: Source
Current: 500 mA per channel
Voltage: 15 to 30 VDC (12 or 9 VDC configurable by jumper on the 4 D0 channels)
Pulse Wave Width/Frequency: 1 ms/500 Hz
Over-Voltage Protection: 41 VDC
Over-Current Limit: 1.5 A per channel @ 25°C
Over-Temperature Shutdown: 175°C (typical), 150°C (min.)
Output Current Rating: 1.5 A per channel
Power Requirements
Power Input: 24 VDC nominal, 12 to 36 VDC
Power Consumption: 130 mA typical @ 24 VDC

## ioLogik E1214 Specifications

**Inputs and Outputs** Digital Inputs: 6 channels Relay Outputs: 6 channels Isolation: 3k VDC or 2k Vrms **Digital Input** Sensor Type: Wet Contact (NPN or PNP). Dry Contact I/O Mode: DI or Event Counter **Dry Contact:** • On: short to GND • Off: open Wet Contact (DI to COM): • On: 10 to 30 VDC • Off: 0 to 3 VDC Common Type: 6 points per COM Counter Frequency: 250 Hz Digital Filtering Time Interval: Software Configurable

## ioLogik E1240 Specifications

Inputs and Outputs Analog Inputs: 8 channels Isolation: 3k VDC or 2k Vrms Analog Input Type: Differential input Resolution: 16 bits I/O Mode: Voltage / Current Input Range: 0 to 10 VDC, 0 to 20 mA, 4 to 20 mA Accuracy: ±0.1% FSR @ 25°C ±0.3% FSR @ -10 and 60°C ±0.5% FSR @ -40 and 75°C

# ioLogik E1241 Specifications

Inputs and Outputs Analog Outputs: 4 channels Isolation: 3k VDC or 2k Vrms Analog Output Resolution: 12 bits Output Range: 0 to 10 VDC, 4 to 20 mA Voltage Output: 10 mA (max.) Accuracy: ±0.1% FSR @ 25°C ±0.3% FSR @ -40 and 75°C **Relay Output** Type: Form A (N.O.) power relay **Contact Current Rating:** Resistive Load: 5 A @ 30 VDC, 250 VAC, 110 VAC Breakdown Voltage: 500 VAC Relay On/Off Time: 1500 ms (max.) Initial Insulation Resistance: 1000 M ohms (min.) @ 500 VDC Mechanical Endurance: 5,000,000 operations Electrical Endurance: 100,000 operations @ 5 A resistive load Contact Resistance: 100 m ohms (max.) Pulse Output: 0.3 Hz at rated load Note: Ambient humidity must be non-condensing and remain between 5 and 95%. The relays of the ioLogik E1214 may malfunction when operating in high condensation environments below 0° Celsius. **Power Requirements** Power Consumption: 188 mA @ 24 VDC **MTBF** (mean time between failures) Time: 808.744 hrs Database: Telcordia (Bellcore)

#### Sampling Rate:

**Digital Output** 

All channels: 12 samples/sec
Per channel: 1.5 samples/sec
Only one channel enabled: 12 samples/sec
Input Impedance: 10M ohms (min.)
Built-in Resistor for Current Input: 120 ohms
Power Requirements
Power Consumption: 121 mA @ 24 VDC
MTBF (mean time between failures)
Time: 474,053 hrs
Database: Telcordia (Bellcore)

Load Resistor: Internal register, 400 ohms Note: 24 V of external power required when loading exceeds 1000 ohms. Power Requirements Power Consumption: 194 mA @ 24 VDC MTBF (mean time between failures) Time: 888,656 hrs Database: Telcordia (Bellcore)

# ioLogik E1242 Specifications

**Inputs and Outputs** Analog Inputs: 4 channels Digital Inputs: 4 channels Configurable DI/Os: 4 channels Isolation: 3k VDC or 2k Vrms Analog Input Type: Differential input Resolution: 16 bits I/O Mode: Voltage / Current Input Range: 0 to 10 VDC, 0 to 20 mA, 4 to 20 mA Accuracy: ±0.1% FSR @ 25°C ±0.3% FSR @ -10 and 60°C ±0.5% FSR @ -40 and 75°C Sampling Rate: • All channels: 12 samples/sec • Per channel: 3 samples/sec • Only one channel enabled: 12 samples/sec Input Impedance: 10M ohms (min.) Built-in Resistor for Current Input: 120 ohms **Digital Input** Sensor Type: Wet Contact (NPN or PNP), Dry Contact I/O Mode: DI or Event Counter

## ioLogik E1260 Specifications

Inputs and Outputs RTD Inputs: 6 channels Isolation: 3k VDC or 2k Vrms RTD Inputs Input Type: • PT50, PT100, PT200, PT500 (-200 to 850°C) • PT1000 (-200 to 350°C) • Resistance of 310, 620, 1250, and 2200 ohms Input connection: 2 or 3 wire

#### Sampling Rate:

- All channels: 12 samples/sec
- Per channel: 2 samples/sec
- Only one channel enabled: 12 samples/sec

## ioLogik E1262 Specifications

#### Inputs and Outputs

Thermocouple Inputs: 8 channels Isolation: 3k VDC or 2k Vrms Thermocouple Input Sensor Type: J (0 to 750°C), K (-200 to 1250°C), T (-200 to 350°C), E (-200 to 900°C), R (-50 to 1600°C), S (-50 to 1760°C), B (600 to 1700°C), N (-200 to 1300°C) Millivolt Type:

- Mode: ±78.126 mV, ±39.062 mV, ±19.532 mV
- Fault and over-voltage protection: -35 to +35 VDC (power off); -25 to +30 VDC (power on)

## Common Specifications

#### LAN

Ethernet: 2 switched 10/100 Mbps RJ45 ports Protection: 1.5 kV magnetic isolation Protocols: Modbus/TCP, TCP/IP, UDP, DHCP, BOOTP, HTTP Power Requirements Power Input: 24 VDC nominal, 12 to 36 VDC

#### **Dry Contact:**

• On: short to GND · Off: open Wet Contact (DI to COM): • On: 10 to 30 VDC • Off: 0 to 3 VDC Common Type: 4 points per COM Counter Frequency: 250 Hz Digital Filtering Time Interval: Software Configurable **Digital Output** Type: Sink I/O Mode: DO or Pulse Output Pulse Output Frequency: 500 Hz Over-voltage Protection: 45 VDC Over-current Protection: 2.6 A (4 channels @ 650 mA) Over-temperature Shutdown: 175°C (typical), 150°C (min.) Current Rating: 200 mA per channel **Power Requirements** Power Consumption: 139 mA @ 24 VDC **MTBF** (mean time between failures) Time: 502.210 hrs Database: Telcordia (Bellcore)

Resolution: 0.1°C or 0.1 ohm Accuracy: ±0.1% FSR @ 25°C ±0.3% FSR @ -40 and 75°C Input Impedance: 625k ohms Power Requirements Power Consumption: 110 mA @ 24 VDC MTBF (mean time between failures) Time: 660,260 hrs Database: Telcordia (Bellcore)

## Sampling Rate:

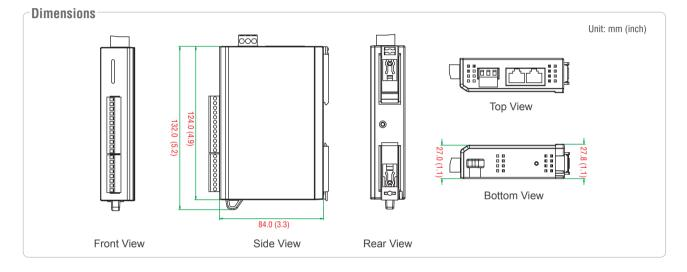
All channels: 12 samples/sec
Per channel: 1.5 samples/sec
Only one channel enabled: 12 samples/sec
Resolution: 16 bits
Accuracy:
±0.1% FSR @ 25°C
±0.3% FSR @ -40 and 75°C
Input Impedance: 10M ohms
Power Requirements
Power Consumption: 118 mA @ 24 VDC
MTBF (mean time between failures)
Time: 631,418 hrs
Database: Telcordia (Bellcore)

Physical Characteristics Wiring: I/O cable max. 14 AWG Dimensions: 27.8 x 124 x 84 mm (1.09 x 4.88 x 3.31 in) Weight: Under 200 g Mounting: DIN rail or wall **Environmental Limits** Operating Temperature: Standard Models: -10 to 60°C (14 to 140°F) Wide Temp. Models: -40 to 75°C (-40 to 167°F) Storage Temperature: -40 to 85°C (-40 to 185°F) Ambient Relative Humidity: 5 to 95% (non-condensing) Altitude: Up to 2000 m Note: Please contact Moxa if you require products guaranteed to function properly at higher altitudes. Standards and Certifications Safety: UL 508 EMI:

EN 55022: EN 61000-3-2: EN 61000-3-3: FCC Part 15, Subpart B, Class A

#### EMS:

EN 55024, EN 61000-4-2, EN 61000-4-3, EN 61000-4-4, EN 61000-4-5, EN 61000-4-6, EN 61000-4-8. EN 61000-4-11 Shock: IEC 60068-2-27 Freefall: IEC 60068-2-32 Vibration: IEC 60068-2-6 Green Product: RoHS, CRoHS, WEEE Hazardous Location: UL/cUL Class I Diision 2, ATEX Zone 2 Warrantv Warranty Period: 5 years (excluding ioLogik E1214) Details: See www.moxa.com/warrantv Note: Because of the limited lifetime of power relays, products that use this component are covered by a 2-year warranty.



## **Ordering Information**

#### Available Models

ioLogik E1210: Ethernet remote I/O with 2-port Ethernet switches, 16 DIs. -10 to 60°C operating temperature ioLogik E1210-T: Ethernet remote I/O with 2-port Ethernet switches, 16 DIs, -40 to 75°C operating temperature ioLogik E1211: Ethernet remote I/O with 2-port Ethernet switches, 16 DOs. -10 to 60°C operating temperature ioLogik E1211-T: Ethernet remote I/O with 2-port Ethernet switches, 16 DOs, -40 to 75°C operating

- Package Checklist
  - ioLogik E1200
- · Documentation and software CD
- Quick installation guide (printed)

temperature

ioLogik E1212: Ethernet remote I/O with 2-port Ethernet switches. 8 DIs. 8 DI/Os. -10 to 60°C operating temperature ioLogik E1212-T: Ethernet remote I/O with 2-port Ethernet switches, 8 DIs, 8 DI/Os, -40 to 75°C operating temperature ioLogik E1213: Ethernet remote I/O with 2-port Ethernet switches, 8 DIs, 4 source DOs, 4 source DI/Os, -10 to 60°C operating temperature ioLogik E1213-T: Ethernet remote I/O with 2-port ethernet switches, 8 DIs, 4 source DOs, 4 source DI/Os, -40 to 75°C operating temperature ioLogik E1214: Ethernet remote I/O with 2-port Ethernet switches, 6 DIs, 6 Relays, -10 to 60°C operating temperature ioLogik E1214-T: Ethernet remote I/O with 2-port Ethernet switches, 6 DIs, 6 Relays, -40 to 75°C operating temperature ioLogik E1240: Ethernet remote I/O with 2-port Ethernet switches, 8 AIs. -10 to 60°C operating temperature ioLogik E1240-T: Ethernet remote I/O with 2-port Ethernet switches, 8 Als, -40 to 75°C operating temperature ioLogik E1241: Ethernet remote I/O with 2-port Ethernet switches, 4 AOs, -10 to 60°C operating temperature ioLogik E1241-T: Ethernet remote I/O with 2-port Ethernet switches, 4 AOs, -40 to 75°C operating temperature ioLogik E1242: Ethernet remote I/O with 2-port Ethernet switches, 4 AIs, 4 DIs, 4 DI/Os, -10 to 60°C operating temperature ioLogik E1242-T: Ethernet remote I/O with 2-port Ethernet switches, 4 Als, 4 DIs, 4 DI/Os, -40 to 75°C operating temperature ioLogik E1260: Ethernet remote I/O with 2-port Ethernet switches, 6 RTDs, -10 to 60°C operating temperature ioLogik E1260-T: Ethernet remote I/O with 2-port Ethernet switches, 6 RTDs, -40 to 75°C operating temperature ioLogik E1262: Ethernet remote I/O with 2-port Ethernet switches, 8 TCs, -10 to 60°C operating temperature ioLogik E1262-T: Ethernet remote I/O with 2-port Ethernet switches, 8 TCs, -40 to 75°C operating temperature