# **TCF-90 Series**

# -Port-powered RS-232 to fiber converters



- > Use either external power or power over serial
- Extends RS-232 transmission up to:
  40 km with single-mode—TCF-90-S
  - 5 km with multi-mode—TCF-90-M
- > Reduces signal interference
- > Protects against electrical interference or chemical corrosion
- > 15 kV ESD protection for serial signals
- > Compact size



## : Specifications

The TCF-90 is a compact media converter that transmits RS-232 signals over optical fiber. Power is derived from either the serial port or an external power source. The TCF-90 extends RS-232 transmission up to 5 km with multi-mode fiber, or up to 40 km with single-mode fiber. A pair of TCF-90 converters can be used to connect two RS-232

# Self-powered RS-232 to Optical Fiber

Connecting RS-232 devices to the TCF-90 is easy. The ST-type optical fiber connector is designed especially for data communication applications that transmit data either between or within buildings. The TCF-90 can be used for industrial applications and for applications that require secure data transfer.

The RS-232 port on the TCF-90 uses a DB9 female socket to connect directly to the host PC, with power drawn from the TxD, RTS, and DTR lines. Although the TCF-90 can obtain enough power from the three data/handshake lines whether the signal is high or low, we strongly recommend setting either the RTS or DTR signal to ON.

# LED Port Power Indicator

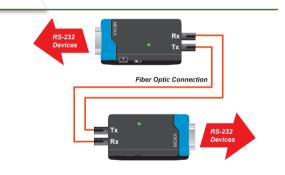
It's easy enough to use a multimeter to test if the serial device is supplying the TCF-90 with enough power through the serial connection, but why bother when the TCF-90 can do the testing for you? Connect the TCF-90 to the device's RS-232 port and set the SW4 switch to Test mode. If the port power LED indicator lights up, the TCF-90 is receiving enough power. If the LED does NOT light up, you will need to attach an external power source to the TCF-90.

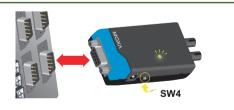
# **:** Optional External Power Source

In most circumstances, the TCF-90 should be able to operate without using an external power source. However, an external USB power cord or DC power supply can be used in situations where the handshake



devices with optical fiber in full duplex mode. The optical fiber isolates the data signals from dangerous increases in ground potential, ground loops, and electrical EMI/RFI noise, and enhances data security by eliminating the harmful effects of RF radiation and susceptibility to electromagnetic radiation.





lines are not available, both the RTS/DTR signals are set to OFF, or the attached device's serial interface chip provides less power than required.



## **Specifications**

## **Optical Fiber Side**

Fiber Connector: ST Cable Requirements: Single-mode: 8.3/125, 8.7/125, 9/125, or 10/125 μm Multi-mode: 50/125, 62.5/125, or 100/140 μm

Transmission Distance: Single-mode: 40 km

Multi-mode: 5 km

Wavelength:

Single-mode: 1310 nm Multi-mode: 850 nm

#### Tx Output:

Single-mode: > -5 dBm Multi-mode: > -5 dBm

Rx Sensitivity:

Single-mode: -24 dBm Multi-mode: -20 dBm

#### **RS-232 Side**

**Connector:** DB9 female **Signals:** RS-232 Tx, Rx, GND (Loop-back wiring: RTS to CTS, DTR to DSR and

DCD) Baudrate: 300 bps to 115.2 kbps

#### **Physical Characteristics**

Housing: ABS + PC Dimensions: 42 x 80 x 22 mm (1.65 x 3.15 x 0.87 in)

Weight: 150 g

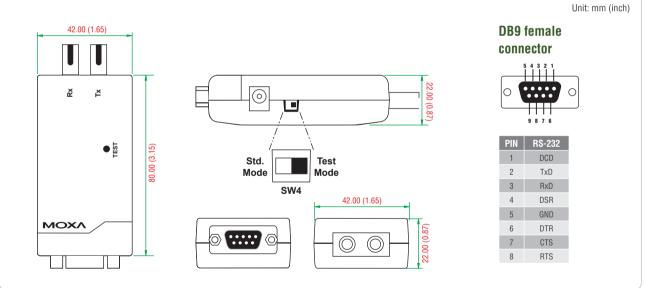
### Dimensions

#### **Environmental Limits**

Operating Temperature: 0 to 60°C (32 to 140°F) Storage Temperature: -20 to 75°C (-4 to 167°F) Ambient Relative Humidity: 5 to 95% (non-condensing) **Power Requirements** Source of Input Power: RS-232 port (TxD, RTS, DTR) or power input iack Input Voltage: 5 to 12 VDC Power Consumption: 20 mA @ 5 V (with termination disabled) **Standards and Certifications** Safety: UL 60950-1 EMC: CE. FCC EMI: FCC Part 15 Subpart B Class B EMS: IEC 61000-4-2 (ESD) Level 2, IEC 61000-4-3 (RS) Level 2, IEC 61000-4-4 (EFT) Level 2, IEC 61000-4-5 (Surge) Level 3, IEC 61000-4-6 (CS) Level 2. IEC 61000-4-8 (SFMF) Level 1 Green Product: RoHS, CRoHS, WEEE **MTBF** (mean time between failures) Time: 2.272.562 hrs Database: MIL-HDBK-217F

#### Warrantv

Warranty Period: 5 years Details: See www.moxa.com/warranty



## **Crdering Information**

#### **Available Models**

**TCF-90-M:** Port-powered RS-232 to multi-mode optical fiber converter with ST connector for 5 km transmission

**TCF-90-S:** Port-powered RS-232 to single-mode optical fiber converter with ST connector for 40 km transmission

Note: Models with SC/FC connectors or a 60 km range are available by request.

Optional Accessories (can be purchased separately)

Power Adaptor: See Appendix A for details

CBL-F9M9-20: DB9 male to DB9 female RS-232 cable (20 cm)

#### Package Checklist

- 1 TCF-90 series media converter
- USB power cord (50 cm)
- Quick installation guide
- Warranty card