NPort® 5400 Series

-4-port RS-232/422/485 serial device servers



- > 10/100M auto-sensing Ethernet
- > 4 serial ports supporting RS-232/422/485
- > Built-in 15 kV ESD surge protection for all serial signals
- > Socket modes: TCP server/TCP client/UDP/Real COM
- > Configure via Telnet/Web/Windows utility
- > SNMP MIB-II for network management
- > 2 kV isolation protection for NPort 5430I/5450I/5450I-T
- > -40 to 75°C operating temperature range (T model)



* Network Readiness for up to Four Serial Devices

NPort® 5400 device servers can conveniently and transparently connect up to four serial devices to an Ethernet network, allowing you to network your existing serial devices with only basic configuration. Data transmission between the serial and Ethernet interfaces is

your current hardware investment, but also allow for future network expansion. You can both centralize the management of your serial devices, and distribute management hosts over the network.

: Independent Operation Mode for Each Serial Port

NPort® 5400 device servers can be used to connect different devices for remote data polling or event handling over a TCP/IP network. Each serial port on the NPort® 5400 operates independently to provide

User-friendly LCD Panel for Easy Installation

An LCD panel is built into the NPort® 5400's top panel, with four buttons for inputting data, configuration, and selecting the operation mode. The LCD panel displays the server name, serial number, and IP address, and can be used to enter or modify parameters such as IP address, netmask, and gateway. (The LCD panel is not available on wide temperature models.)



Dual DC Power Inputs

NPort® 5400 device servers support dual power sources by providing both a DC terminal block input and a DC power jack input. Providing two types of power input gives users greater flexibility for use with different applications.



Contract Security of Security 2018 Adjustable Termination and Pull High/Low Resistors

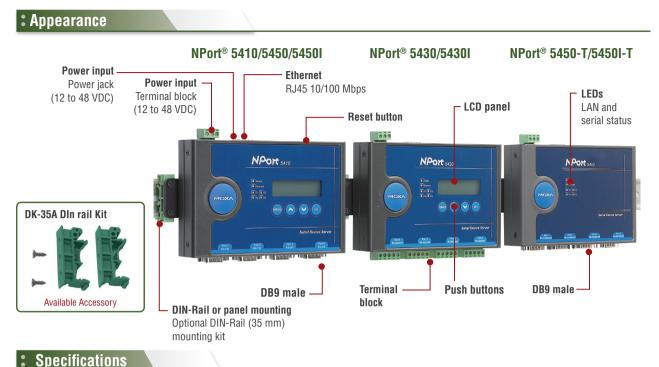
The NPort 5400 series provides adjustable termination and pull high/ low resistors for RS-485 applications. In some critical environments, termination resistors may be needed to prevent the reflection of serial signals, and the pull high/low resistors may need adjusting to maintain the integrity of the electrical signal. Since no set of resistor values is universally compatible with all environments, the NPort® 5400 has four sets of DIP switches on the bottom panel to set the termination and pull high/low resistor values.



port 2 in TCP Server mode, and ports 3 and 4 in TCP Client mode.

maximum versatility. For example, port 1 can operate in Driver mode,

bi-directional. By using NPort® device servers, you not only protect



Ethernet Interface

Number of Ports: 1 Speed: 10/100 Mbps, auto MDI/MDIX Connector: 8-pin RJ45 Magnetic Isolation Protection: 1.5 kV built-in

Serial Interface

Number of Ports: 4 Serial Standards: NPort 5410: RS-232 NPort 5430/54301: RS-422/485 (software selectable) NPort 5450/54501/5450-T/5450I-T: RS-232/422/485 (software selectable)

Connector:

NPort 5410/5450/5450I/5450-T/5450I-T: DB9 male NPort 5430/5430I: Terminal block

Serial Line Protection:

15 kV ESD protection for all signals 2 kV isolation protection (NPort 5430l/5450l/5450l-T) **RS-485 Data Direction Control:** ADDC® (automatic data direction control)

Pull High/Low Resistor for RS-485: 1 k Ω , 150 k Ω Terminator for RS-485: 120 Ω

Serial Communication Parameters

Data Bits: 5, 6, 7, 8 Stop Bits: 1, 1.5, 2 Parity: None, Even, Odd, Space, Mark Flow Control: RTS/CTS and DTR/DSR (RS-232 only), XON/XOFF Baudrate: 50 bps to 921.6 kbps

Serial Signals

RS-232: TxD, RxD, RTS, CTS, DTR, DSR, DCD, GND **RS-422:** Tx+, Tx-, Rx+, Rx-, GND **RS-485-4w:** Tx+, Tx-, Rx+, Rx-, GND **RS-485-2w:** Data+, Data-, GND

Software

Network Protocols: ICMP, IPv4, TCP, UDP, DHCP, BOOTP, Telnet, DNS, SNMP V1, HTTP, SMTP, SNTP, Rtelnet, ARP Configuration Options: Web Console, Telnet Console, Windows Utility Windows Real COM Drivers: Windows 95/98/ME/NT/2000, Windows XP/2003/Vista/2008/7/8/8.1 (x86/x64), Windows 2008 R2/2012/2012 R2 (x64), Windows Embedded CE 5.0/6.0, Windows XP Embedded Fixed TTY Drivers: SCO Unix, SCO OpenServer, UnixWare 7, QNX 4.25, QNX 6, Solaris 10, FreeBSD, AIX 5.x, HP-UX 11i, Mac OS X Linux Real TTY Drivers: Linux 2.4.x, 2.6.x, 3.x

Mini Screen with Push Buttons (for standard temp. models)

LCD Panel: Liquid Crystal Display on the case Push Buttons: Four push buttons for convenient on-site configuration

Physical Characteristics

Housing: Metal Weight: 740 g Dimensions: Without mounting kit: 158 x 103 x 33 mm (6.22 x 4.06 x 1.30 in) With mounting kit: 181 x 103 x 33 mm (7.14 x 4.06 x 1.30 in)

Environmental Limits

Operating Temperature:

Standard Models: 0 to 55°C (32 to 131°F) Wide Temp. Models: -40 to 75°C (-40 to 167°F) Storage Temperature: -40 to 75°C (-40 to 167°F) Ambient Relative Humidity: 5 to 95% (non-condensing) Altitude: Up to 2000 m

Note: Please contact Moxa if you require products guaranteed to function properly at higher altitudes.

Power Requirements

Input Voltage: 12 to 48 VDC Power Consumption: NPort 5410: 350 mA @ 12 V, 190 mA @ 24 V NPort 5430: 320 mA @ 12 V, 175 mA @ 24 V NPort 54301: 530 mA @ 12 V, 280 mA @ 24 V NPort 5450/5450-T: 350 mA @ 12 V, 190 mA @ 24 V NPort 54501/5450I-T: 554 mA @ 12 V, 294 mA @ 24 V

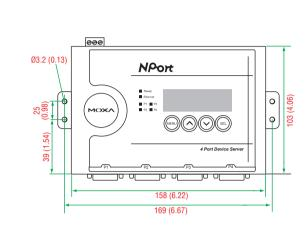
Standards and Certifications

Safety: UL 60950-1, EN 60950-1 EMC: CE, FCC EMI: EN 55022 Class A, FCC Part 15 Subpart B Class A EMS: EN 55024 Marine: DNV (standard temp. models only) Medical: EN 60601-1-2 Class B, EN 55011 (NPort 5410/5450/5450) only)

Reliability

Alert Tools: Built-in buzzer and RTC (real-time clock) Automatic Reboot Trigger: Built-in WDT (watchdog timer) MTBF (mean time between failures): NPort 5410: 205.153 hrs

Dimensions




Pin Assignment

NPort[®] 5410 (RS-232, DB9 male connector)

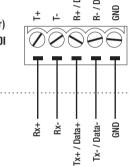
	1		2 3	3 4	45 			
0	(6	· 7	8	 9)	0	

PIN	RS-232
1	DCD
2	RxD
3	TxD
4	DTR
5	GND
6	DSR
7	RTS
8	CTS
9	-
8	



Serial Device

Signals



33 (1.

Unit: mm (inch)

NPort® 5450/54501/5450-T/54501-T (RS-232/422/485, DB9 male connector

	1234	5
0		$) \circ$
	6789	

r)	PIN	RS-232	RS-422/RS-485-4w	RS-485-2w
	1	DCD	TxD-(A)	-
	2	RxD	TxD+(B)	-
	3	TxD	RxD+(B)	Data+(B)
	4	DTR	RxD-(A)	Data-(A)
	5	GND	GND	GND
	6	DSR	-	-
	7	RTS	-	-
	8	CTS	-	-

: Ordering Information

Available Models

NPort 5410: 4-port RS-232 device server

NPort 5430: 4-port RS-422/485 device server

NPort 54301: 4-port RS-422/485 device server with 2 kV isolation protection

NPort 5450: 4-port RS-232/422/485 device server

NPort 5450I: 4-port RS-232/422/485 device server with 2 kV isolation protection

NPort 5450-T: 4-port RS-232/422/485 device server, -40 to 75°C operating temperature (without LCM)

NPort 5450I-T: 4-port RS-232/422/485 device server with 2kV isolation protection, -40 to 75°C operating temperature (without LCM)

Optional Accessories (can be purchased separately)

DK-35A: Mounting kit for 35-mm DIN-Rail

 $1 \bigcirc$

PWR-12150-USJP-SA-T: 100 to 240 VAC input, 12 VDC/1.5A output, -40 to 75°C, screw type, US/JP Plug PWR-12150-EU-SA-T: 100 to 240 VAC input, 12 VDC/1.5A output, -40 to 75°C, screw type, EU Plug PWR-12150-UK-SA-T: 100 to 240 VAC input, 12 VDC/1.5A output, -40 to 75°C, screw type, UK Plug PWR-12150-CN-SA-T: 100 to 240 VAC input, 12 VDC/1.5A output, -40 to 75°C, screw type, CN Plug PWR-12150-AU-SA-T: 100 to 240 VAC input, 12 VDC/1.5A output, -40 to 75°C, screw type, AU Plug PMR-12150-AU-SA-T: 100 to 240 VAC input, 12 VDC/1.5A output, -40 to 75°C, screw type, AU Plug Mini DB9F-to-TB Adapter: DB9 female to terminal block adapter for RS-422/485 applications (NPort 5450 models only)

Package Checklist

- NPort 5400 device server
- Documentation and software CD
- Quick installation guide (printed)
- Warranty card

158 (6.22)

169 (6.67)

181 (7.14)

NPort 5430: 201.699 hrs

NPort 5430I: 114,540 hrs NPort 5450/5450I: 206,903 hrs

Warranty Period: 5 years

Warranty

NPort 5450-T/5450I-T: 206,903 hrs

Details: See www.moxa.com/warranty