# **EDS-G509 Series**

# -9G-port full Gigabit managed Ethernet switches



## **:** Introduction

The EDS-G509 is equipped with 9 Gigabit Ethernet ports and up to 5 fiber optic ports, making it ideal for upgrading an existing network to Gigabit speed or building a new full Gigabit backbone. Gigabit transmission increases bandwidth for higher performance and transfers large amounts of video, voice, and data across a network quickly. Redundant Ethernet Turbo Ring, Turbo Chain, RSTP/STP,

## Features and Benefits

- Command Line Interface (CLI) for quickly configuring major managed functions
- IPv6 Ready logo awarded (IPv6 Logo Committee certified)
- Software-based IEEE 1588 PTPv2 (Precision Time Protocol) for precise time synchronization of networks
- DHCP Option 82 for IP address assignment with different policies
- Support EtherNet/IP and Modbus/TCP protocols for device management and monitoring
- Compatible with PROFINET protocol for transparent data transmission
- Turbo Ring and Turbo Chain (recovery time < 50 ms @ 250 switches), RSTP/STP, and MSTP for network redundancy
- IGMP snooping and GMRP for filtering multicast traffic

## **:** Specifications

## Technology

Standards:

IEEE 802.3 for 10BaseT IEEE 802.3u for 100BaseT(X) and 100BaseFX IEEE 802.3ab for 1000BaseT(X) IEEE 802.3z for 1000BaseX IEEE 802.3x for Flow Control IEEE 802.10-2004 for Spanning Tree Protocol IEEE 802.1w for Rapid STP IEEE 802.1s for Multiple Spanning Tree Protocol IEEE 802.1Q for VLAN Tagging IEEE 802.1p for Class of Service IEEE 802.1X for Authentication IEEE 802.3ad for Port Trunk with LACP and MSTP increase system reliability and the availability of your network backbone. The EDS-G509 series is designed especially for communication demanding applications, such as video and process monitoring, shipbuilding, ITS, and DCS systems, all of which can benefit from a scalable backbone construction.

- Port-based VLAN, IEEE 802.1Q VLAN, and GVRP to ease network planning
- QoS (IEEE 802.1p/1Q) and TOS/DiffServ to increase determinism
- Port Trunking for optimum bandwidth utilization
- TACACS+, SNMPv3, IEEE 802.1X, HTTPS, and SSH to enhance network security
- SNMPv1/v2c/v3 for different levels of network management
- RMON for efficient network monitoring and proactive capability
- Bandwidth management prevents unpredictable network status
- Lock port function for blocking unauthorized access based on MAC address
- · Port mirroring for online debugging
- Automatic warning by exception through e-mail, relay output
- ABC-01 (Automatic Backup Configurator) for system configuration backup

Protocols: IGMPv1/v2, GMRP, GVRP, SNMPv1/v2c/v3, DHCP Server/ Client, DHCP Option 66/67/82, BootP, TFTP, SNTP, SMTP, RARP, RMON, HTTP, HTTPS, Telnet, SSH, Syslog, EtherNet/IP, Modbus/TCP, SNMP Inform, LLDP, IEEE 1588 PTPv2, IPv6, NTP Server/Client **MIB:** MIB-II, Ethernet-Like MIB, P-BRIDGE MIB, Q-BRIDGE MIB, Bridge MIB, RSTP MIB, RMON MIB Group 1, 2, 3, 9 **Flow Control:** IEEE 802.3x flow control, back pressure flow control

## **Switch Properties**

Priority Queues: 4 Max. Number of Available VLANs: 64 VLAN ID Range: VID 1 to 4094 IGMP Groups: 256 MAC Table Size: 8 K Packet Buffer Size: 1 Mbit

### Interface

Fiber Ports: 100/1000BaseSFP slot RJ45 Ports: 10/100/1000BaseT(X) auto negotiation speed Console Port: RS-232 (RJ45 connector) DIP Switches: Turbo Ring, Master, Coupler, Reserve LED Indicators: PWR1, PWR2, FAULT, 10/100/1000M, MSTR/HEAD, CPLR/TAIL

Alarm Contact: 2 relay outputs with current carrying capacity of 1 A @ 24 VDC

**Digital Inputs:** 2 inputs with the same ground, but electrically isolated from the electronics.

• +13 to +30V for state "1"

- -30 to +3V for state "0"
- Max. input current: 8 mA

#### **Power Requirements**

Input Voltage: 12/24/48 VDC, redundant dual inputs Input Current: 0.81 A @ 24 V Overload Current Protection: Present Connection: 2 removable 6-contact terminal blocks Reverse Polarity Protection: Present

### **Physical Characteristics**

Housing: Metal, IP30 protection Dimensions: 87.1 × 135 × 107 mm (3.43 × 5.31 × 4.21 in) Weight: 1510 g Installation: DIN-rail mounting, wall mounting (with optional kit)

#### Dimensions

## **Environmental Limits**

Operating Temperature: Standard Models: 0 to 60°C (32 to 140°F) Wide Temp. Models: -40 to 75°C (-40 to 167°F) Storage Temperature: -40 to 85°C (-40 to 185°F) Ambient Relative Humidity: 5 to 95% (non-condensing)

#### Standards and Certifications Safety: UL 508, EN 60950-1

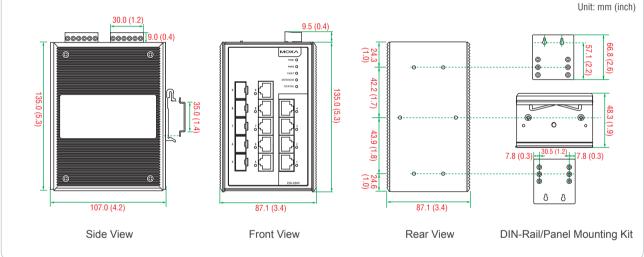
EMI: FCC Part 15 Subpart B Class A, EN 55022 Class A EMS: EN 61000-4-2 (ESD) Level 3, EN 61000-4-3 (RS) Level 3, EN 61000-4-4 (EFT) Level 3, EN 61000-4-5 (Surge) Level 3, EN 61000-4-6 (CS) Level 3, EN61000-4-8 Marine: DNV, GL, LR, ABS, NK Rail Traffic: EN 50121-4 Shock: IEC 60068-2-27 Freefall: IEC 60068-2-32 Vibration: IEC 60068-2-6 Note: Please check Moxa's website for the most up-to-date certification status. MTBF (mean time between failures)

Time: 330,000 hrs

Database: Telcordia (Bellcore), GB

## Warranty

Warranty Period: 5 years Details: See www.moxa.com/warranty



## **Crdering Information**

#### **Available Models**

EDS-G509: Industrial full Gigabit managed Ethernet switch with 4 10/100/1000BaseT(X) ports, and 5 10/100/1000BaseT(X) or 100/1000BaseSFP slot combo ports, 0 to 60°C operating temperature

EDS-G509-T: Industrial full Gigabit managed Ethernet switch with 4 10/100/1000BaseT(X) ports, and 5 10/100/1000BaseT(X) or 100/1000BaseSFP slot combo ports, -40 to 75°C operating temperature

Note: The EDS-G509 series switches support 5 100/1000BaseSFP slots. See the SFP-1G and SFP-1FE datasheets for Gigabit/Fast Ethernet SFP module product information. **Optional Accessories** (can be purchased separately)

MXview: Moxa industrial network management software with 50, 100, 250, 500, 1000, or 2000 nodes EDS-SNMP OPC Server Pro: OPC server software that works with all SNMP devices

**ABC-01:** Configuration backup and restoration tool for managed Ethernet switches, 0 to 60°C operating temperature

DR-4524/75-24/120-24: 45/75/120 W DIN-rail 24 VDC power supplies

MDR-40-24/60-24: 40/60 W DIN-rail 24 VDC power supplies, -20 to 70°C operating temperature

WK-46: Wall mounting kit

RK-4U: 4U-high 19" rack mounting kit

## Package Checklist

- EDS-G509 switch
- RJ45 to DB9 console port cable
- Protective caps for unused ports
- Documentation and software CD
- Hardware installation guide (printed)
- Warranty card

# **SFP-1G Series**

# -1-port Gigabit Ethernet SFP modules



## : Specifications

#### Interface

Ethernet Ports: 1

Connectors: Duplex LC Connector or Simplex LC Connector (WDM-type only) Note: WDM-type SFP modules must be used in pairs (e.g., SFP-1G10ALC and SFP-1G10BLC)

Note: When connecting long distance SFP (SFP-ZX, EZX or EZX-120), please ensure at least 5 dB attenuation between both ends. Without attenuation, excessive optical power may damage the transeivers.

#### **Optical Fiber**

		Gigabit Ethernet												
	SFP-SX	SFP-LSX	SFP-LX	SFP-LH	SFP-LHX	SFP-ZX	SFP-EZX	SFP-EZX-120	SFP-10A	SFP-10B	SFP-20A	SFP-20B	SFP-40A	SFP-40B
Wavelength	850 nm	1310 nm	1310 nm	1310 nm	1310 nm	1550 nm	1550 nm	1550 nm	TX 1310 nm, RX 1550 nm	TX 1550 nm, RX 1310 nm	TX 1310 nm, RX 1550 nm	,	TX 1310 nm, RX 1550 nm	TX 1550 nm, RX 1310 nm
Max. TX	-4 dBm	-1 dBm	-3 dBm	-2 dBm	1 dBm	5 dBm	5 dBm	3 dBm	-3 (	dBm	-2 (	JBm	2 d	Bm
Min. TX	-9.5 dBm	-9 dBm	-9.5 dBm	-8 dBm	-4 dBm	0 dBm	0 dBm	-2 dBm	-9 (	dBm	-8 (	JBm	-3 d	Bm
RX Sensitivity	-18 dBm	-19 dBm	-20 dBm	-23 dBm	-24 dBm	-24 dBm	-30 dBm	-33 dBm	-21	dBm	-23	dBm	-23	dBm
Link Budget	8.5 dB	10 dB	10.5 dB	15 dB	20 dB	24 dB	30 dB	31 dB	12	dB	15	dB	20	dB
Typical Distance	550 m <sup>a</sup>	2 km <sup>b</sup>	10 km <sup>C</sup>	30 km <sup>C</sup>	40 km <sup>C</sup>	80 km <sup>C</sup>	110 km <sup>c</sup>	120 km <sup>c</sup>	10	km <sup>C</sup>	20	km <sup>C</sup>	40 H	۲m <sup>C</sup>
Saturation	0 dBm	-3 dBm	-3 dBm	-3 dBm	-3 dBm	-3 dBm	-3 dBm	-8 dBm	-1 (	dBm	-1 (	dBm	-1 d	Bm

a. 50/125  $\mu\text{m},$  400 MHz-km or 62.5/125  $\mu\text{m},$  500 MHz-km @ 850 nm multi-mode fiber optic cable

b. 62.5/125  $\mu\text{m},$  750 MHz-km @ 1310 nm multi-mode fiber optic cable

c. 9/125 µm single-mode fiber optic cable

Note: The actual communication distance depends on many factors, including connector loss, cable deployment, and the age of the cabling system. We recommend doing a link budget analysis and reserving a 3 dB margin for such factors.

## **Environmental Limits**

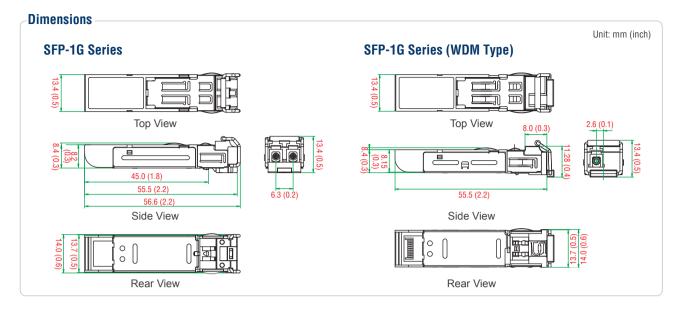
Operating Temperature: Standard Models: 0 to 60°C (32 to 140°F) Wide Temp. Models: -40 to 85°C (-40 to 185°F) Storage Temperature: -40 to 85°C (-40 to 185°F) Ambient Relative Humidity: 5 to 95% (non-condensing)

### **Standards and Certifications**

Safety: UL 60950-1, TÜV

#### Warranty

Warranty Period: 5 years Details: See www.moxa.com/warranty



# **Crdering Information**

## **SFP Modules**

Availabl	e Models	Port Interface							
Standard Temperature (0 to 60°C)	Wide Temperature (-40 to 85°C)	1000BaseSX, LC Connector, 0.5 km	1000BaseLSX, LC Connector, 2 km	1000BaseLX, LC Connector, 10 km	1000BaseLH, LC Connector, 30 km	1000BaseLHX, LC Connector, 40 km	1000BaseZX, LC Connector, 80 km	1000BaseEZX, LC Connector, 110 km	1000BaseEZX, LC Connector, 120 km
SFP-1GSXLC	SFP-1GSXLC-T*	1	-	-	-	-	-	-	-
SFP-1GLSXLC	SFP-1GLSXLC-T	-	1	-	-	-	-	-	-
SFP-1GLXLC	SFP-1GLXLC-T	-	-	1	-	-	-	-	-
SFP-1GLHLC	SFP-1GLHLC-T	-	-	-	1	-	-	-	-
SFP-1GLHXLC	SFP-1GLHXLC-T	-	-	-	-	1	-	-	-
SFP-1GZXLC	SFP-1GZXLC-T	-	-	-	-	-	1	-	-
SFP-1GEZXLC	-	-	-	-	-	-	-	1	-
SFP-1GEZXLC-120	-	-	-	-	-	-	-	-	1

\*SFP-1GSXLC-T: -20 to 75°C operating temperature

## WDM-type (BiDi) SFP Modules

Availab	e Models	Port Interface							
Standard Temperature	Wide Temperature	1000BaseSFP, LC Connector, 10 km		1000BaseSFP, LC Connector, 20 km		1000BaseSFP, LC Connector, 40 km			
(0 to 60°C)	(-40 to 85°C)	TX 1310 nm, RX 1550 nm	TX 1550 nm, RX 1310 nm	TX 1310 nm, RX 1550 nm	TX 1550 nm, RX 1310 nm	TX 1310 nm, RX 1550 nm	TX 1550 nm, RX 1310 nm		
SFP-1G10ALC	SFP-1G10ALC-T	1	-	-	-	-	-		
SFP-1G10BLC	SFP-1G10BLC-T	-	1	-	-	-	-		
SFP-1G20ALC	SFP-1G20ALC-T	-	-	1	-	-	-		
SFP-1G20BLC	SFP-1G20BLC-T	-	-	-	1	-	-		
SFP-1G40ALC	SFP-1G40ALC-T	-	-	-	-	1	-		
SFP-1G40BLC	SFP-1G40BLC-T	-	-	-	-	-	1		

## **Available Models**

The SFP-1G series modules can be used with the following products:

ICS-G7850A/G7852A series, ICS-G7850/G7852 series, ICS-G7750A/G7752A series, ICS-G7750/G7752 series, IM-G7000A-4GSFP, IM-G7000-4GSFP, ICS-G7826A/G7828A series, ICS-G7826/G7828 series,

ICS-G7526A/G7528A series, ICS-G7526/G7528 series, IKS-G6524A/G6824A series, IKS-G6524/G6824 series, IKS-6726A/6728A series, IKS-6726/6728 series, IM-2GSFP, EDS-611/619 series, EDS-G516E series, EDS-G512E series, EDS-G509 series, EDS-518A series, EDS-510A series, EDS-510E series, EDS-G308 series, EDS-210A series, IKS-6728A-8PoE series, IKS-6728-8PoE series, EDS-P510A-8PoE series, EDS-P510 series, EDS-G205A-4PoE series, PM-7200-2G/4G series, PT-G7509 series, IMC-101G series, EDR-G903/G902 series, EDR-810 series

## Package Checklist

- SFP-1G module
- Warranty card

# **SFP-1FE Series**

# - 1-port Fast Ethernet SFP modules



- > IEEE 802.3u compliant
- > Differential PECL inputs and outputs
- > TTL signal detect indicator
- > Hot pluggable LC duplex connector
- > Class 1 laser product; complies with EN 60825-1



## : Specifications

## Interface

Ethernet Ports: 1 Connectors: Duplex LC Connector Optical Fiber

	Fast Ethernet				
	SFP-M	SFP-S	SFP-L		
Wavelength	1300 nm	1310 nm	1550 nm		
Max. TX	-8 dBm	0 dBm	0 dBm		
Min. TX	-18 dBm	-5 dBm	-5 dBm		
RX Sensitivity	-34 dBm	-34 dBm	-34 dBm		
Link Budget	26 dB	29 dB	29 dB		
Typical Distance	4 km a	40 km <sup>b</sup>	80 km <sup>b</sup>		
Saturation	0 dBm	-3 dBm	-3 dBm		

a. 50/125  $\mu m$  or 62.5/125  $\mu m,$  800 MHz \* km @ 1300 nm

multi-mode fiber optic cable

b. 9/125  $\mu m$  single-mode fiber optic cable

## **Environmental Limits**

Operating Temperature: -40 to 85°C (-40 to 185°F) Storage Temperature: -40 to 85°C (-40 to 185°F) Ambient Relative Humidity: 5 to 95% (non-condensing)

## **:** Ordering Information

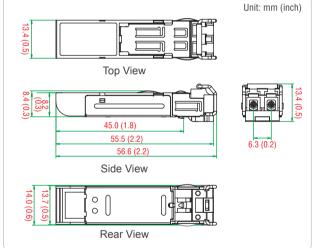
Stand	ards	and	Certifications
-			

Safety: UL 60950-1, TÜV Warranty

#### Worront

Warranty Period: 5 years Details: See www.moxa.com/warranty

## -Dimensions -



Available Models	Port Interface						
Wide Temperature (-40 to 85°C)	100BaseFX, Multi-mode, LC Connector, 4 km	100BaseFX, Single-mode, LC Connector, 40 km	100BaseFX, Single-mode, LC Connector, 80 km				
SFP-1FEMLC-T	1	-	-				
SFP-1FESLC-T	-	1	-				
SFP-1FELLC-T	_	_	1				

## **Available Models**

 $1 \bigcirc$ 

#### The SFP-1FE series modules can be used with the following products:

IM-G7000A-4GSFP, IM-G7000-4GSFP, ICS-G7826A/ G7828A series, ICS-G7826/G7828 series, ICS-G7526A/G7528A series, ICS-G7526/G7528 series, IKS-G6524A/G6824A series, IKS-G6524/G6824 series, IKS-6726/6728 series, IKS-6726/6728 series, IM-6700A-8SFP, IM-6700-8SFP, EDS-611/619 series, EDS-G516E series, EDS-G510E series, EDS-G308-2SFP, EDS-210A series, IKS-6728A-8PoE series, IKS-6728-8PoE series, EDS-P510A-8PoE series, EDS-P510 series, PM-7200-8SFP, EDR-G903/G902 series

## Package Checklist -

- SFP-1FE module
- Warranty card